

Nov. 17/08 Arriving for work - Snow




Square nails used to hold the molding in the window panels




Clasped over the edge pieces




View out the driveway



Window trim from an 1860 stone house (woodgrain painting)



Sunlight on the snow



Snowstorm on it's way again



Only the apron board to install



Living room walls prepped




Heavy snow arriving


Great Room prepped



1860 T&G pine flooring (upstairs)




Master Bath has been painted



Sewing Room



Girl's Bathroom has been painted



Ready to paint the window trim




Bedroom window trim painted



More reclaimed 1860 flooring




Dave painting the window trim




Stan gets to do the plowing



Bend in the Bayfield River



Fast water goes by the house



Finish painted



This one too!



Upstairs flooring stacked




Japanese saw to trim the sill



Bright sunlight on the house



Flooded river behind the house




Sunrise in Bayfield



Painted sill to be installed



My tool station under the stairs



Brad gun for finish nailing




Set in place to mark for size




Somehow there's no tapered cuts



Flooring supplies in the kitchen



Window trim (1860) in waiting




Casing will be installed when the room has been painted




Necessary pieces await



This window trim is finished




And so are these







Nice deep window seat



"I think it's time for lunch"



Richard trims the window



Window casings (master bedroom)



View of the Bayfield River



Belly windows get their trim





A little bit of caulking



Ready for finish painting



"Hurry up, it's lunchtime!"




Insulate window sides



Someone needs to be taller



And the snow keeps coming




And the water keeps flowing by



Another window trimmed



Sunlight on the river



Time for a front entrance



Another one installed



Walls have been primed



Kitchen wall has been primed




Primed walls through the link



Bright light for painting




This would be the lunch station



Rock elm beam in the kitchen



Now for the office window




Window trimming supplies



As we work it keeps snowing




And snowing!



And snowing!



Finish painting in the bathroom



Nicely trimmed and painted



Big shower goes here



Prepped for painting



It's getting really nasty outside



I think it's time to call it a week



I left my mark in this cottage in Bayfield on a kitchen backsplash



Siberian Hare in a raging snowstorm (actually it's a knot in the pine flooring at our house)

